

The most important ingredient in any recipe is amore, Italian for love.

That's the philosophy of Danny K., NorthWestern Energy's Director of Support Services. Danny's grandmother came from Italy, and Danny learned his love of cooking from his father.

"I've always liked to cook and my dad always liked to cook." he said.

Growing up, Danny helped his father when he volunteered at a church in Havre. Montana, cooking hot lunch. He went on to become a mess hall cook in the National Guard. These days, Danny likes to try different dishes and combine various recipes.

"I do two creative things in life," he said. "One is fly tying and the other is cooking."

Danny's lasagna is a family recipe that he's tweaked over time.

At NorthWestern Energy, Danny oversees fleet, contracts, facilities, purchasing and warehouse operations. He enjoys the variety of his job.

"It intersects with almost all areas of the company." Danny said. "There's a lot of variety and new things every day."

One new project Danny's group is working on is adding more electric vehicles to our fleet. NorthWestern also recently adopted sustainable procurement guidelines, an effort that Danny helped lead.

"Sustainable procurement really makes us look at what we buy, and how we can reduce waste and reduce demand for new materials," he said. "That's something all employees can help impact."



Danny's Lasagna Recipe

INGREDIENTS

Amore

1 ½ lbs. Italian sausage

1 lbs. extra lean ground beef

32 oz. Ricotta cheese

2 eggs

Italian seasoning

Garlic salt

Salt & pepper, to taste

Olive oil

1/2 sweet yellow onion

15-oz. can organic tomato

15-oz. can organic diced tomatoes

2.25-oz. can sliced black

4 fresh chopped mushrooms (or small can mushrooms)

4 Tbsp fresh chopped basil

1 Thsp minced garlic

34 cup red wine

1 tsp. organic sugar

5 oz. Parmesan / Romano grated cheese blend

8 oz. Sharp cheddar cheese shredded

16 oz. Mozzarella cheese shredded

16 oz. Lasagna noodles

DIRECTIONS

◆ Preheat oven to 350° for glass dish – add 25 degrees for glass.

→ Add 25 degrees for glass.

→

• Brown Italian sausage and ground beef. Season liberally ∠with garlic salt and pepper. Drain and set aside. Saute diced onions in olive oil.

• Bring tomato sauce, diced tomatoes, black olives. 3 mushrooms, minced garlic, Italian seasoning, red wine, and sugar to a low boil. Add about half the parm/romano cheese. Turn down heat and simmer for about 12 minutes.

4 Mix Ricotta cheese, mozzarella cheese, fresh chopped basil, salt/pepper, eggs, and remaining parmesan/romano cheese in a separate bowl.

Boil and drain lasagna noodles according to instructions.

 $6 \mbox{Spray}$ or coat very large glass casserole dish with olive or coconut oil. (You can use two smaller dishes.)

7Put thin layer of pasta sauce on bottom of dish. Create I layers in the following order: 1. lasagna noodles, 2. ricotta cheese mixture, 3. meat, 4. pasta sauce, 5. repeat steps 1-4, 6. lasagna noodles, 7. ricotta cheese mixture, 8. top with cheddar cheese.

OBake at 350° for 55 - 60 minutes. Cover the dish with tin Ofoil for the first half hour to reduce hard crust on top.

CONTACT US

MONTANA

Customer Contact Center 888-467-2669 7 a.m. - 6 p.m. M-F Emergency 24/7 Service Call Before You Dig 811 Energy Efficiency 800-823-5995

NFBRASKA

Customer Contact Center 800-245-6977 7 a.m. - 6 p.m. M-F Emergency 24/7 Service Call Before You Dia 811

SOUTH DAKOTA

Customer Contact Center 800-245-6977 7 a.m. - 6 p.m. M-F Emergency 24/7 Service Call Before You Dig 811

PAYMENT

Paymentus Automated Phone Payment Option:

(via checking, savings, credit or debit card)

English: 833-970-2262 833-970-2263 Spanish:

CONSTRUCTION CENTER

1-83-FOR-BUILD (1-833-672-8453)

NorthWesternEnergy.com



We are proud of the diversity in the communities we serve. To better serve the needs of some of our customers, we translate important customer information into two languages: Spanish and Karenic.

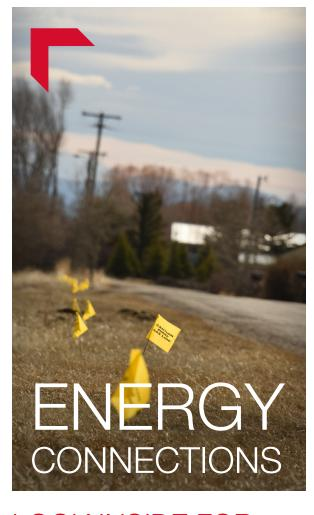
Estamos orgullosos de la diversidad en las comunidades que servimos. Para satisfacer mejor las necesidades de algunos de nuestros clientes, traducimos información importante del cliente a dos idiomas: español v karen.

ုပညေတေအ့သနအုသနတဓူတူေကက်ာ့ကချေငညနတောငညနအောတအော်အောကကုတစူစပမေမာ့်က ါကညပကကုပရျငော့်ခစေနငညည့်ငေညအုမေငေည \star စသုကေညါ[ပတေညေအတေအ့သနအမနေ့စသကအျငေ အဓုပ္ေသနအနအေူသကေေအျပနအာ်ပမေမုသ္စၿပနေနအတအေေစပက္စစ္သသနအျပညေတေအ့သနအ မေေပေပုပနနျတေ့စသကအျငျေအေငေညညစ္နေပနအဓေူအေည့ငေအူကဘူမျေမေ့ခစုမေမာ်ပမေမျှသနအ

> **Energy Connections Editor** 11 E Park St, Butte, MT 59701 news2@northwestern.com

This product is made of material from well-managed FSC®-certified forests, recycled materials, and other controlled sources.





LOOK INSIDE FOR **INFORMATION ON:**

- When to call 811
- Recognizing a gas pipeline leak
- Natural gas safety
- Power line safety
- How to read your bill
- Danny's Lasagna Recipe

SOUTH DAKOTA/NEBRASKA



Call before you dig

Planning a home improvement job? Planting a tree? Installing a fence or deck? Know what's below – call before you dig. Smart digging means calling 811 or visiting call811.com before each job.

This service is free and calling before you dig is required by law. Call at least two full business days before you start any digging project. Even on your property and in your yard, damages caused by hitting an underground utility can be expensive and even deadly. Once utilities are marked, be sure to hand excavate within 18 inches on each side of markings. If you ever hit a gas line, call 911 and NorthWestern Energy immediately. Even minor damage to a pipeline can result in future leaks.

Notice: Responsibility of buried gas lines

The maintenance of buried gas piping downstream of the gas meter to gas-fired appliances or other structures on the property is the responsibility of the home/property owner or current occupant.

NorthWestern Energy is required to inform customers with privately owned natural gas or propane service lines of their responsibility to inspect and maintain their piping (Code of Federal Regulations 49 CFR 192.16). Customers should have the pipes periodically inspected for leaks, and metallic pipes should also be inspected for corrosion by qualified professionals, such as your local plumber. Any unsafe conditions should be repaired immediately or the flow of gas should be shut off.

Recognizing a gas pipeline leak

Call 911, if you notice any of these signs of a pipeline leak:

- An unusual blowing or hissing sound coming from the ground.
- Dirt or dust blowing from a hole in the ground.
- Bubbling ponds.
- Dead or discolored vegetation in an otherwise green area near a pipeline right of way.
- A fire close to a buried pipeline.



What to do if you smell natural gas

NorthWestern Energy makes it easy for you to detect natural gas leaks by adding an unpleasant rotten egg or skunk-like smell to natural gas. If you smell this odor:

- Leave the area immediately.
- Do not use phones, matches, light switches or anything else that could trigger the ignition of the gas.
- When at a safe distance, call 911.

What to do if your vehicle contacts a power line


Stay in the vehicle and call 911 for help.




If you must exit the vehicle because of a fire, tuck your arms across your body and jump clear of any wires with your feet together, never touching the equipment and ground at the same time. Then hop or shuffle at least 40 feet away, keeping your feet together.



Stay away from the equipment until the authorities tell you it is safe.





How to read your bill

When we get our energy bill every month, many of us only look at the amount due. However, your NorthWestern Energy bill contains much more information, and the more you know about your energy use, the better you'll be able to manage it.

Here are three things to pay attention to on your bill:

- 1. Review the 13-month graph to see how your energy use this billing cycle compares to recent months and to the same month one year ago.
- 2. Look at the information under the graph to compare days of service and average daily temperature. This can sometimes explain why a bill is higher or lower than normal.
- 3. Read the information in the Message Board area of the bill. It includes important information about rates and updates.

We also have a page on our website dedicated to explaining every item on your bill, everything from where to find your account number to how we calculate therms.

For more information, visit NorthWesternEnergy.com/ReadYourBill